

# **Model ACL 9475**

### **Prevent costly particle buildup**

Activates up to 20 ft diameter of material • Cleaning distance up to 60 ft



**AcoustiClean® Sonic Horns** are designed to produce high-energy, low-frequency sound vibrations to disperse and prevent costly buildup of material in hoppers, bins, silos, boilers, ESPs, SCRs, fans and more.

Sound waves are produced by applying compressed air to the sound generator, vibrating a high-strength titanium diaphragm. A typical pulse length is 10 seconds with each pulse using approximately 10 cfm of compressed air.

**Model ACL 9475** is the largest AcoustiClean sonic horn. Common applications include baghouses, SCRs and ESPs, as well as placement on top of bins or hoppers to break up bridging or ratholing. The effective cleaning distance is up to 60 feet in front of the horn and 20 feet in diameter.

- Easy to install mount outside vessel or hang inside
- Improve process efficiency and productivity fewer unscheduled shut downs for cleaning.
- Low maintenance titanium diaphragm is the only moving part.
- Low operating cost
- · Cast iron or stainless steel construction

ACL 9475	
Frequency	100 Hz
Sound Pressure (approximate)	148 -165 dB
Cleaning Distance	60 feet (18.29 m)
Cleaning Diameter	20 feet (6.10 m)
Weight	200 lb (91 kg)
Height	91.56" (2.33 m)
Air Requirements	
Air Pressure	70-90 psi (4.83 - 6.21 bar)
Air Volume	40-80 cfm

Specifications subject to change without notice

### AcoustiClean® Sonic Horn Applications

**Boilers** – Cleans heat transfer surfaces to increase heat transfer efficiency and eliminate the need for soot blowers.

**Baghouses** – Helps reduce pressure drop across surfaces, extending bag life.

Fans - Eliminates material build-up on blades.

**Electrostatic Precipitators (ESP)** – Eliminates rapping system and wear to plates and wires.

**Silos, Bins, Hoppers** – Eliminates ratholing, bridging and prevents particulate buildup on vertical walls.

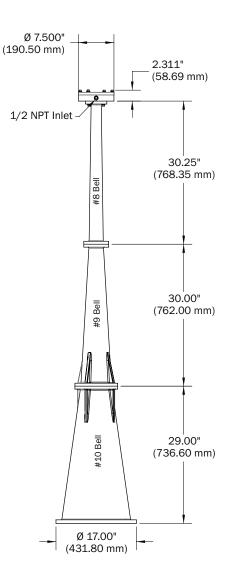
Selective Catalytic Reduction (SCR) – Cleans catalysts.

Contact us for a detailed AcoustiClean® proposal, engineered specifically for your application.

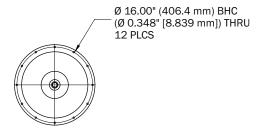


# **Model ACL 9475 Dimensional Drawing**





**Contact us for information** and a detailed AcoustiClean® proposal, engineered specifically for your application.



#### Recommendations for successful AcoustiClean® sonic horn installation:

Vessel must be clean and free of deposits for facilitating optimal material flow.

The material must be relatively dry and powdery. Sonic horns are typically not effective if the moisture content is above 25%.

100 Park Street

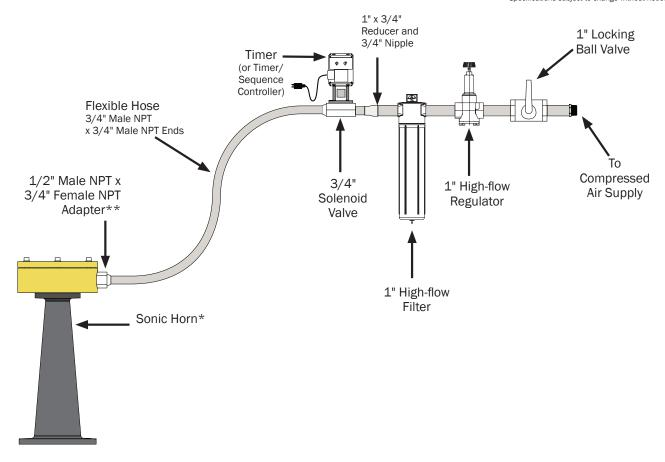
**Putnam, CT 06260** 

Compressed air pressure and volume must be maintained at 70-90 psi / 40-80 cfm to ensure horns are able to emit sound efficiently.

On boilers, the most effective installation will have the horn(s) blowing in the same direction as the pipes, where the acoustics can get between the pipes and the walls of the boiler. (For example, endto-end.) Sounding the horn behind pipes on one side of the boiler toward pipes on the other side will generally not produce effective results.



# **Typical AcoustiClean Sonic Horn System Components**



- \* Sonic horn depicted is representative of a general horn and not a specific model.
- \*\* 1/2" Male NPT x 3/4" Female NPT Adapter included with sonic horn.

### **Sonic Horn System Components**

#### Sonic Horn - Specify model number

#### **Titanium Diaphragm**

The only moving part in an AcoustiClean® sonic horn is the titanium diaphragm, which should be replaced annually.

**100 Park Street** 

### **Stainless Steel Flex Hose**

Connects the solenoid valve and hard piping from your compressor.

Two options are available to control the interval and length of time the AcoustiClean® horn will sound.

- Timer/sequence controller designed to control multiple sonic horns.
- Timer plugs into the DIN contacts on the valve to control one horn.

#### **Solenoid Valve**

Controls the flow of air to the horn.

#### 1" High-flow Particulate Filter

Enhances life of system components by removal of in-line contaminants.

#### 1" high-flow Regulator

Necessary for regulating compressed air supply to within 70-90 psi for proper horn operation.

#### 1" Locking Ball Valve

Ideal for isolating the horn when system maintenance is required.

